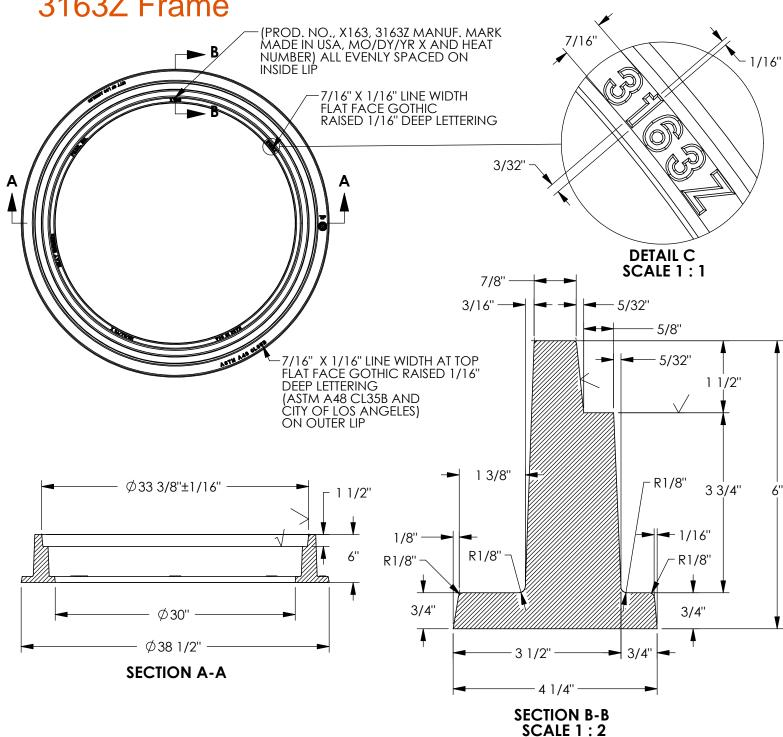
3163Z Frame





Product Number 00316310

Design Features

-Materials

- Gray Iron (CL35B)
- -Design Load
- Heavy Duty Proof Load Tested to 53,200 LBS.
- -Open Area
- n/a -Coating
- Asphaltic Coated
- / Designates Machined Surface

Weight

MIN. 305 LBS. MAX. 335 LBS.

Certification

-ASTM A48

-Country of Origin: USA

Manufacturing Facility

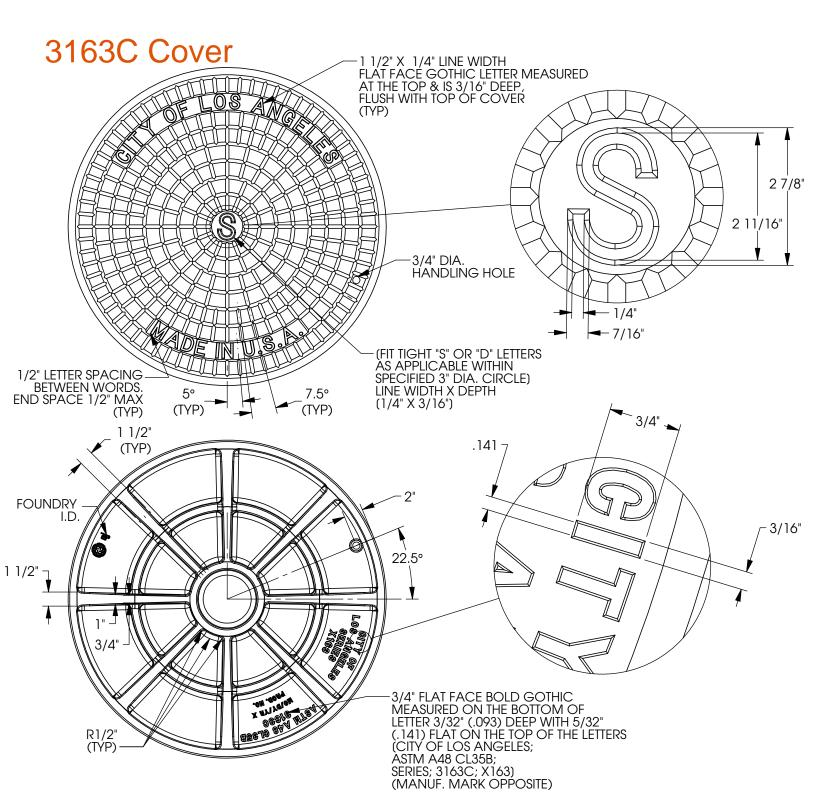
ARDMORE, OK., USA

Fabrication Inspection Required.

Drawing Revision

8/26/2011 Designer: SMM 9/26/2013 Revised By: DJH







Product Number 00316375

Design Features

- -Materials Gray Iron (CL35B) -Design Load Heavy Duty Proof Load Tested to 53,200 LBS.
- -Open Area
- n/a
- -Coating
- Asphaltic Coated
- - \checkmark Designates Machined Surface

Weight

MIN. 305 LBS. MAX. 335 LBS.

Certification

-ASTM A48

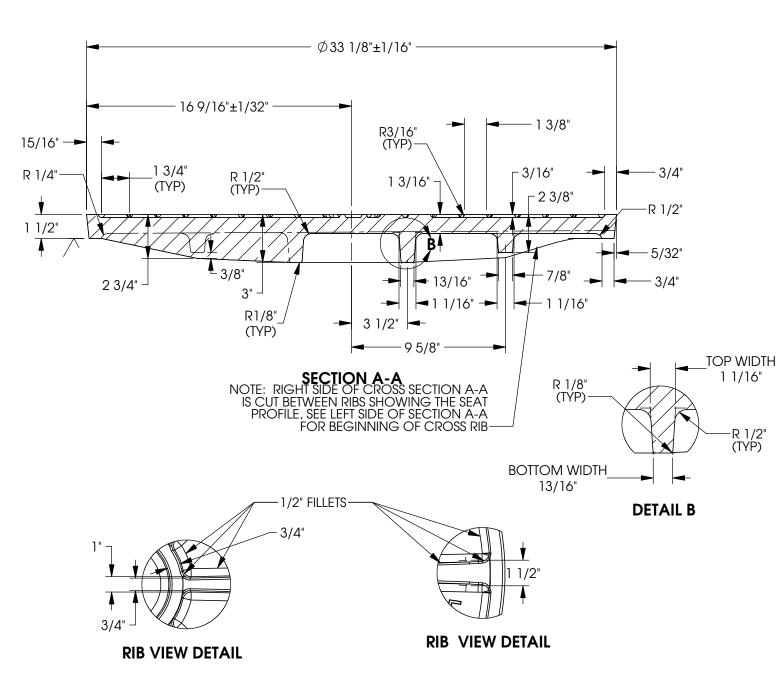
-Country of Origin: USA

Manufacturing Facility ARDMORE, OK., USA

Fabrication Inspection Required.

Drawing Revision

11/18/2011 Designer: SMM 12/10/2013 Revised By: MAH





Product Number 00316375

Design Features

-Materials Gray Iron (CL35B) -Design Load Heavy Duty Proof Load Tested to 53,200 LBS. -Open Area n/a -Coating Asphaltic Coated -√ Designates Machined Surface Weight

MIN. 305 LBS. MAX. 335 LBS.

Certification

-ASTM A48

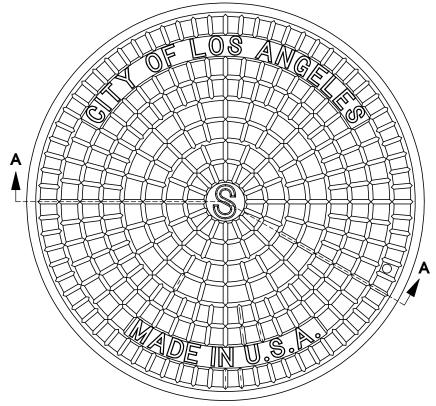
-Country of Origin: USA

Manufacturing Facility

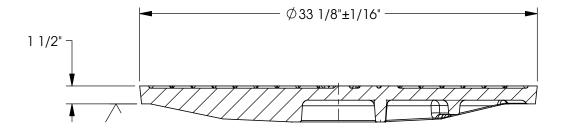
ARDMORE, OK., USA

Fabrication Inspection Required.

Drawing Revision 11/18/2011 Designer: SMM 12/10/2013 Revised By: MAH



SEE DETAIL VIEWS FOR ALL DIMENSIONS AND SPEC. INFORMATION



SECTION A-A



Product Number 00316375

Design Features

-Materials Gray Iron (CL35B) -Design Load Heavy Duty Proof Load Tested to 53,200 LBS. -Open Area n/a -Coating Asphaltic Coated -√ Designates Machined Surface Weight

MIN. 305 LBS. MAX. 335 LBS.

Certification

-ASTM A48

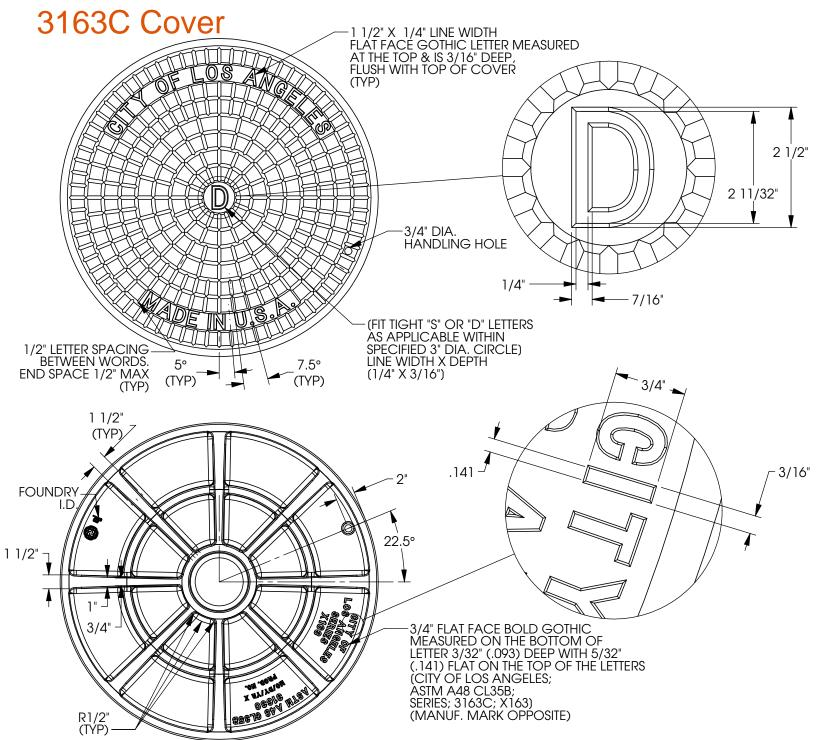
-Country of Origin: USA

Manufacturing Facility

ARDMORE, OK., USA

Fabrication Inspection Required.

Drawing Revision 11/18/2011 Designer: SMM 12/10/2013 Revised By: MAH





Product Number 00316376

Design Features

-Materials

- Gray Iron (CL35B)
- -Design Load
- Heavy Duty
- Proof Load Tested to 53,200 LBS.
- -Open Area
- n/a -Coating
- Asphaltic Coated

Weight

MIN. 305 LBS. MAX. 335 LBS.

Certification

-ASTM A48

-Country of Origin: USA

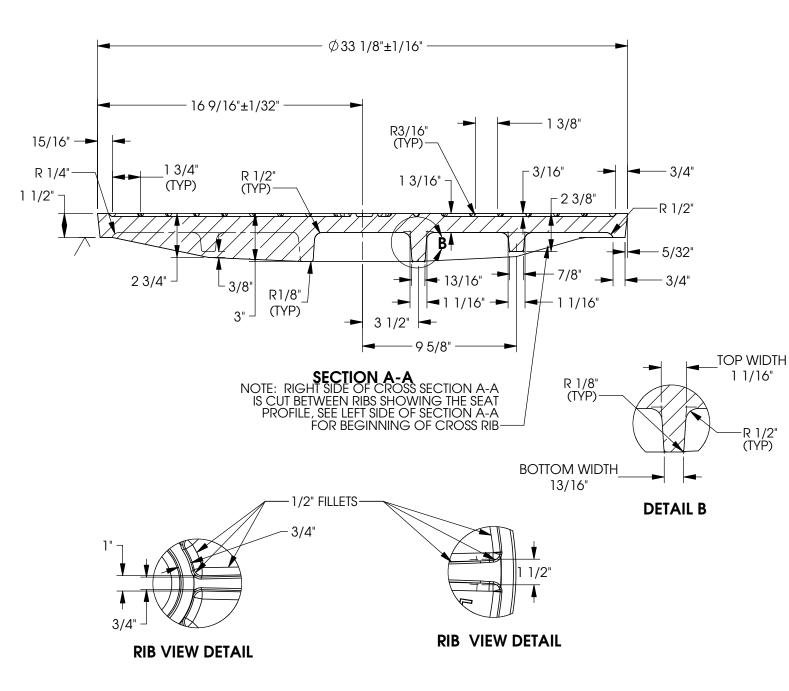
Manufacturing Facility ARDMORE, OK., USA

Fabrication Inspection Required.

Drawing Revision

11/18/2011 Designer: SMM 12/10/2013 Revised Bv: MAH

⁻ V Designates Machined Surface





Product Number 00316376

Design Features

-Materials Gray Iron (CL35B) -Design Load Heavy Duty Proof Load Tested to 53,200 LBS. -Open Area n/a -Coating Asphaltic Coated -√ Designates Machined Surface Weight

MIN. 305 LBS. MAX. 335 LBS.

Certification

-ASTM A48

-Country of Origin: USA

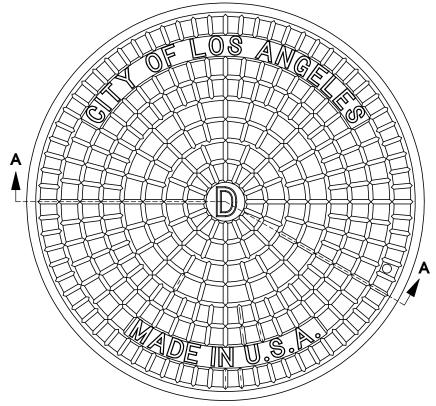
Manufacturing Facility

ARDMORE, OK., USA

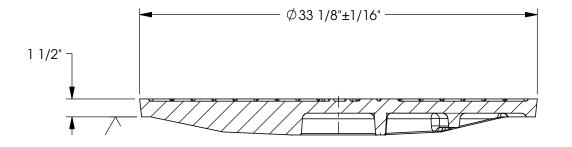
Fabrication Inspection Required.

Drawing Revision 11/18/2011 Designer: SMM 12/10/2013 Revised By: MAH

Contact 800 626 4653 ejco.com



SEE DETAIL VIEWS FOR ALL DIMENSIONS AND SPEC. INFORMATION





Product Number 00316376

Design Features

-Materials Gray Iron (CL35B) -Design Load Heavy Duty Proof Load Tested to 53,200 LBS. -Open Area n/a -Coating Asphaltic Coated -√ Designates Machined Surface Weight

MIN. 305 LBS. MAX. 335 LBS.

Certification

-ASTM A48

-Country of Origin: USA

Manufacturing Facility

ARDMORE, OK., USA

Fabrication Inspection Required.

Drawing Revision

11/18/2011 Designer: SMM 12/10/2013 Revised By: MAH

SECTION A-A